

One-Inch Graph Paper

Half-Inch Graph Paper

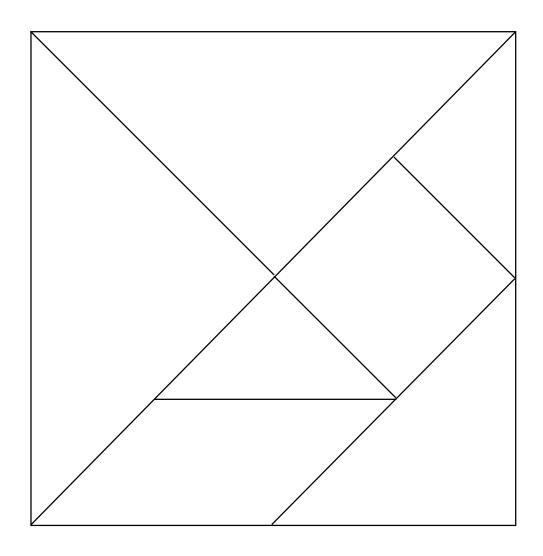


Two-Centimeter Graph Paper


PENTOMINOES




TANGRAM



Michael Jordan's handprint

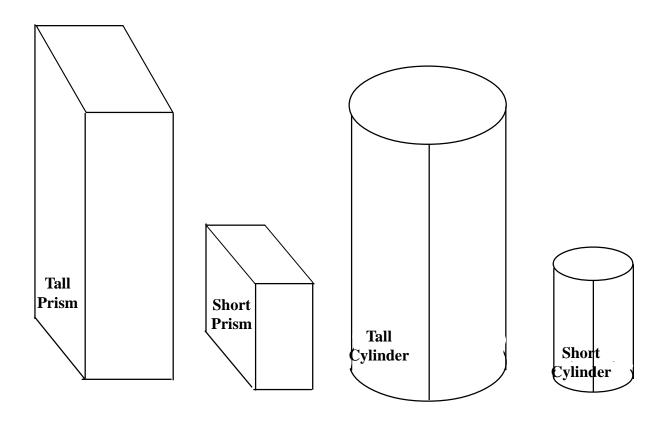




S Q U A R E G R I D

56	 room Strategies		

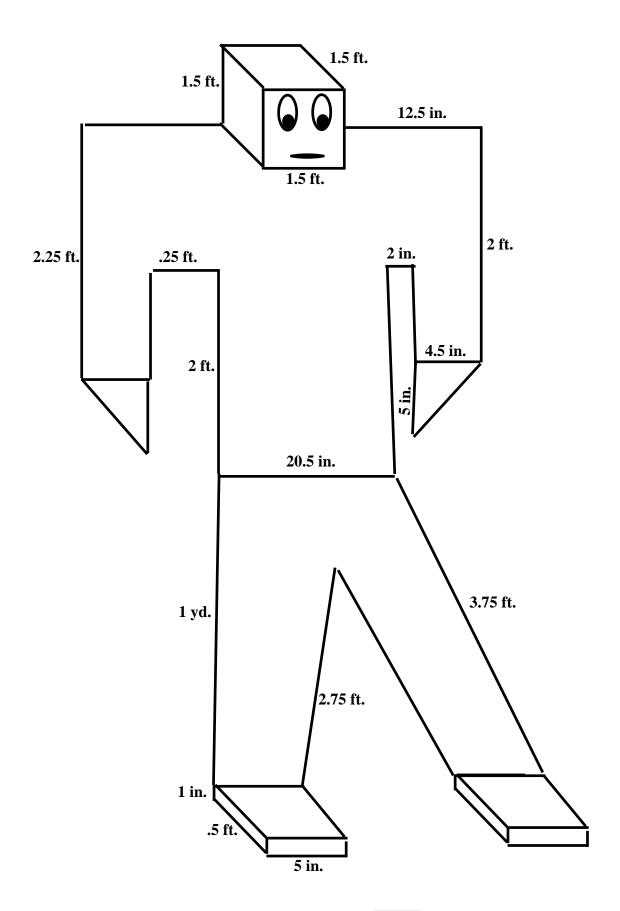
WHICH HOLDS THE MOST?

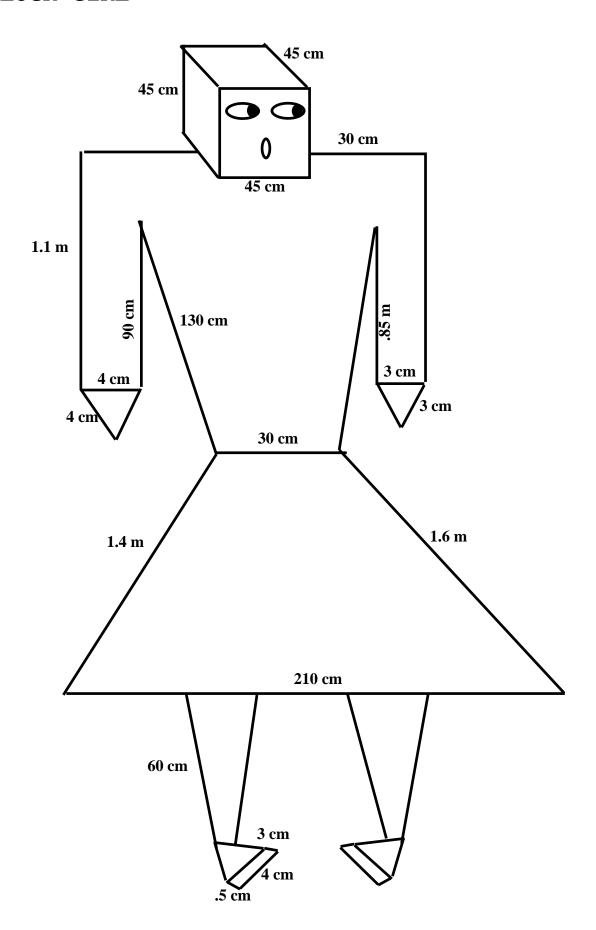



Using four sheets of paper, all the same size,make these four containers. As a group, estimate which has the largest capacity (volume).


We think the	has the largest capacity because
We think the	has the largest canacity necalise
WC HIIIK HIC	nas the fargest capacity because

Design an experiment to compare the capacity of each container. Explain your group's experiment. Describe your procedure and defend your conclusion.










What is the code for your friends name? Try writing a secret message for a friend.


Name _____ _Date ___/___/___

Half-Inch Graph Paper



62


One-Centimeter Graph Paper



Name ___ 6.

Using Coordinates

(6,7) $(17\,1/2,7)$ (18,6) $(18\,1/2,4)$ $(16\,1/2,2)$ (15,2) (14,1) $(12\,1/2,0)$ $(8,2\,1/2)$ (8,3) $(5,3\,1/2)$ (4,3) (0,3)A. Connect these points in order. What picture do you see? (0, 31/2) (51/2, 6) (6, 7)

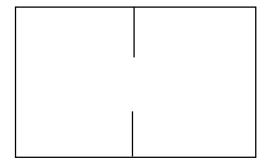


- B. Use your own graph paper to see what happens when you multiply each number in the pairs above by 2.
- C. What happens when only the first numbers of the ordered pairs are multiplied by 2?
- D. What happens when you double the second numbers of the ordered pairs?

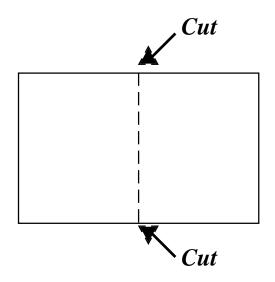
Direction for Making Burrito Books

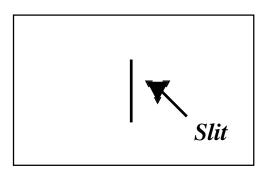
Fold paper in half. Cut on the fold. Fold each half again (short side together).

Take one piece and cut on fold 1/3 down from the top and 1/3 up from the bottom leaving the center 1/3 uncut.



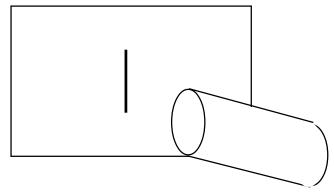
Take the other piece of paper and slit the center 1/3 on the fold.





Roll the first piece of paper so it fits through the slit

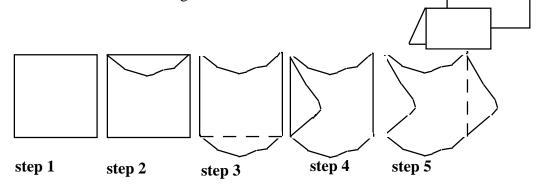
and... whoop! There it is!



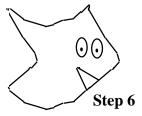


Tessellation Originals

You can create note paper, postcards, wrapping paper, and pictures for many purposes with original tessellations. Here are the basic steps you need to follow. Experiment with squares, rectangles, triangles, and other shapes which will tessellate. Why are equilateral triangles easier than scalene triangles?




- Step 1. Start with a shape which will tessellate, for example a square. (A shape will tessellate if the sum of the angles is a multiple of 180).
- Step 2. Draw a simple squiggly line from corner to corner along one side Cut out the shape.
- Step 3. Slide (translate) the shape to the opposite side and tape into place. Be very careful to attach the corners. Trim off excess tape.
- Step 4. Repeat the process using the remaining two sides.
- Step 5. Place this new shape on the notepaper, postcard, wrapping paper, etc. and trace around it. Slide the shape to a new position fitting into the outline of the first tracing. Trace around the shape over and over until the paper is covered (tiled).



- Step 6. Look at the tiling-turn (rotate it, squint at it what could it be?
- Step 7. Add in the features and details.
- Step 8. Add color to your design and sign!

Debugging: If your shape does not fit together like pieces of a jigsaw puzzle... check to make sure that pieces were not flipped while being translated to opposite sides.



A Problem Solving Guide

- 1. Read the problem twice.
- 2. Draw a picture.
- 3. Decide what the problem is asking.
- 4. Write a number sentence.
- 5. Does the picture match the number sentence?
- 6. Solve the problem.
- 7. Does the answer make sense?
- 8. Read the problem one more time.



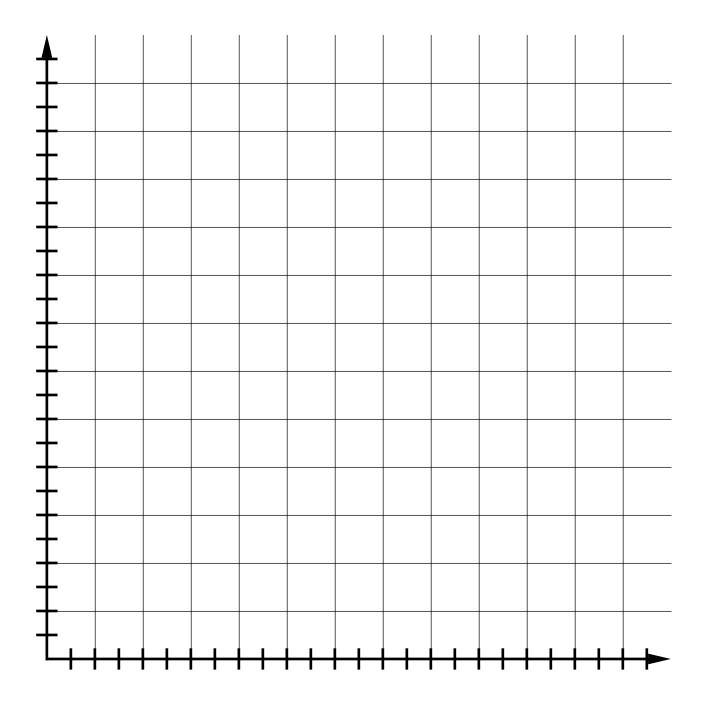
A Problem Solving Guide

- 1. Read the problem twice.
- 2. Draw a picture.
- 3. Decide what the problem is asking.
- 4. Write a number sentence.
- 5. Does the picture match the number sentence?
- 6. Solve the problem.
- 7. Does the answer make sense?
- 8. Read the problem one more time.

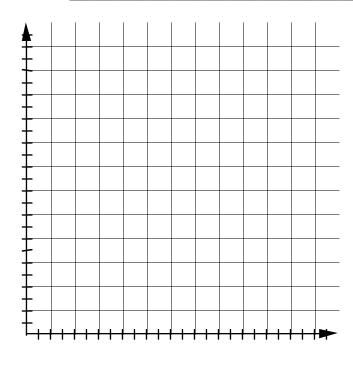


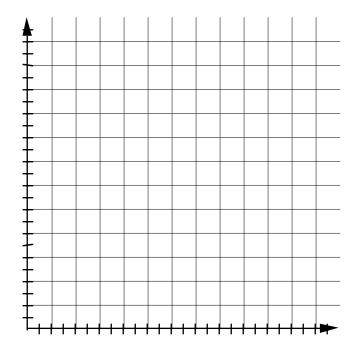
STUDENT CENSUS

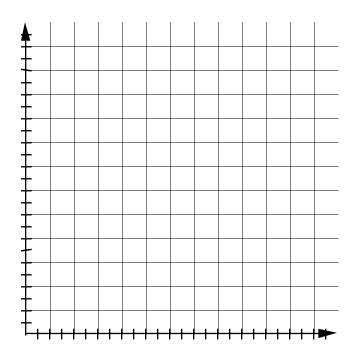
Name		
First	Middle	Last
		Age
month	day year	
What country were yo	ou born in ?	
Address		
	Street	
City	State	Zip Code
Telephone Number		
Number of people who) live at this addres	SS
Number of brothers _	Numb	er of sisters
Hair color	Eye cole	or
Check one: rig	ht-handed le	eft-handed
Circle the grades atter	nded at this school	K 1 2 3
How do you usually co	ome to school? (Ch	neck one)
carbus	walk	bicycle other
Circle your favorite su	ıbject. reading n	nath science social studies
What is your favorite	activity? (Check o	ne)
playing	watching TV	reading other

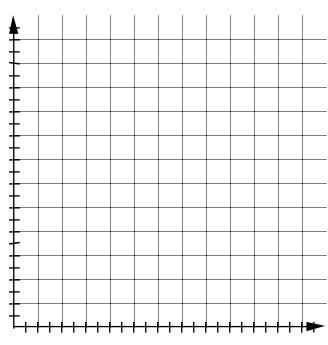


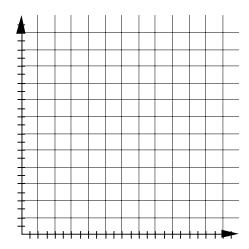
Name	Date
------	------

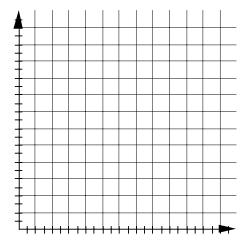


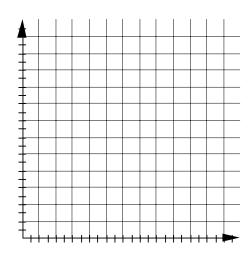


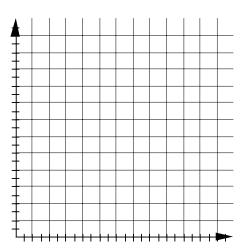


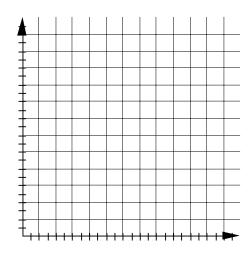


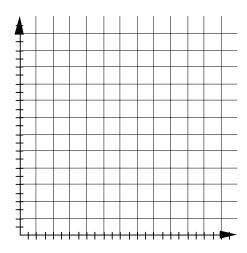






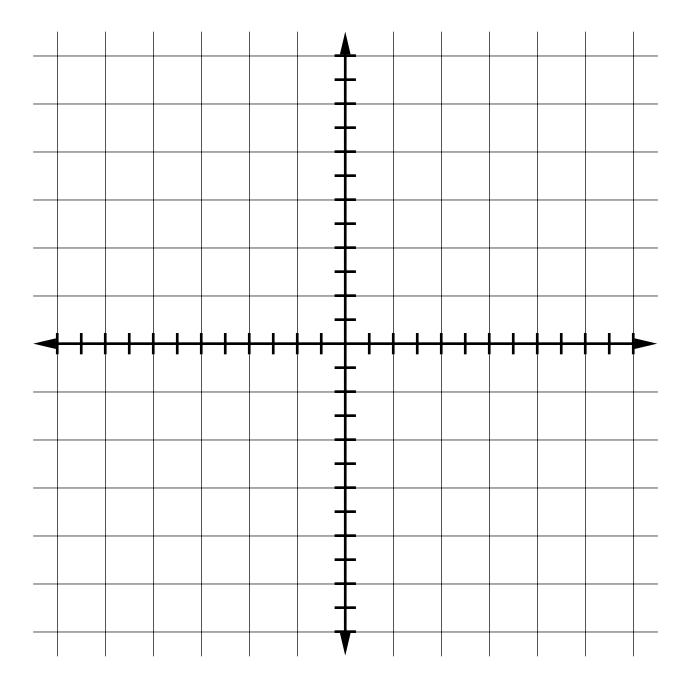


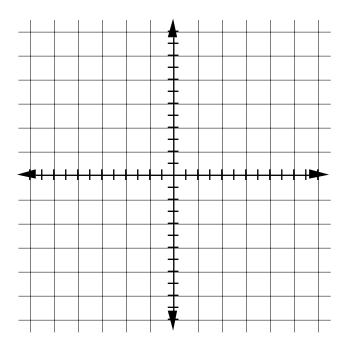


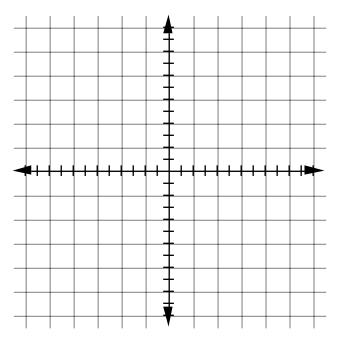


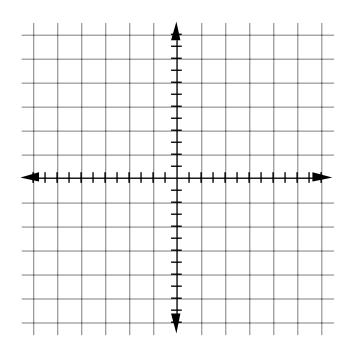
Name		
Maille		

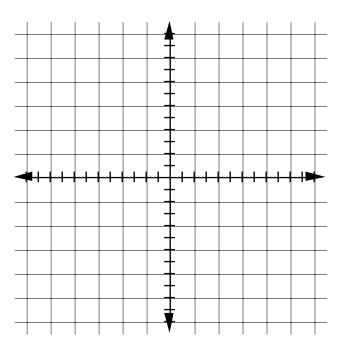




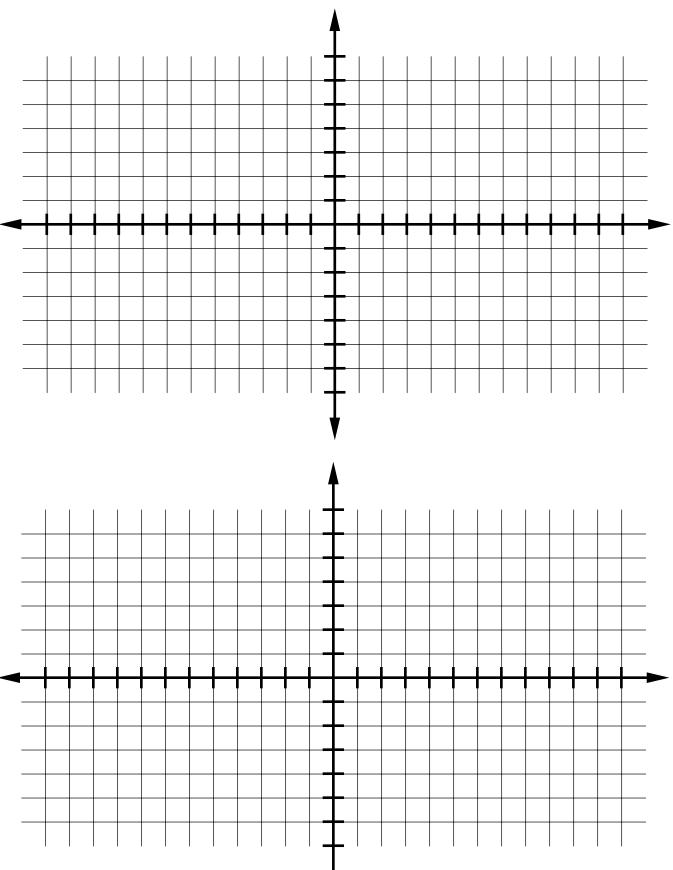


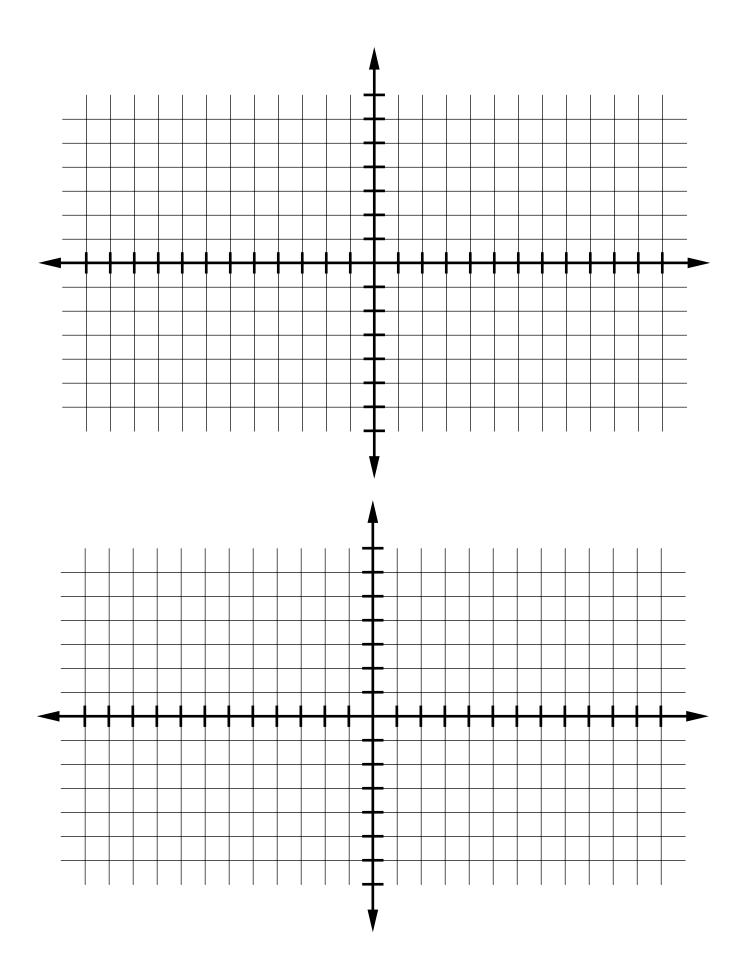


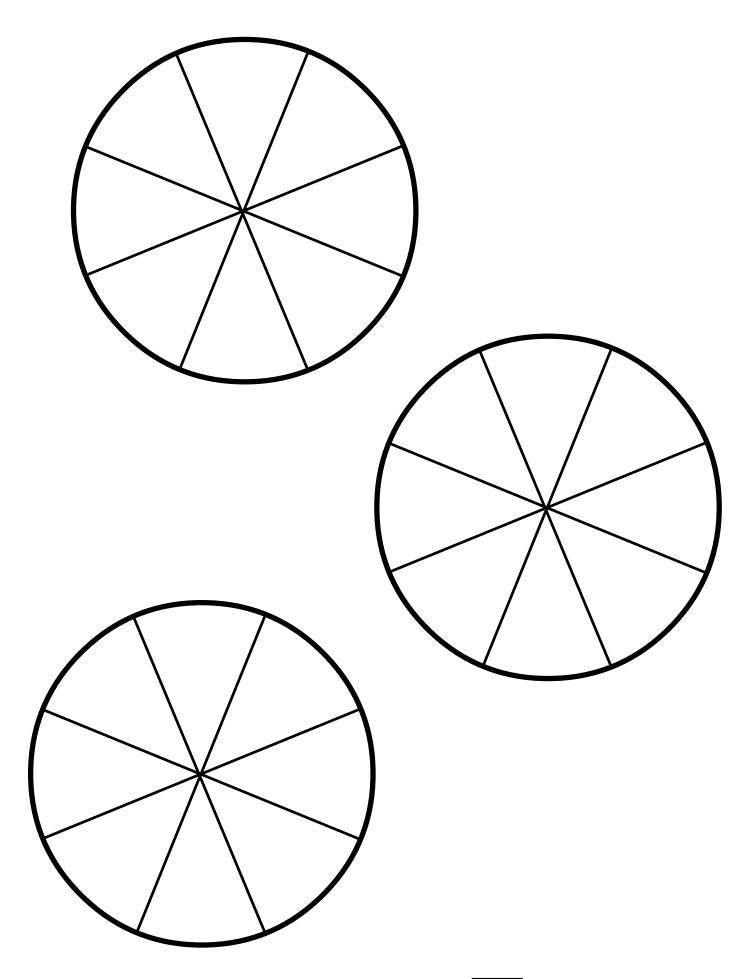


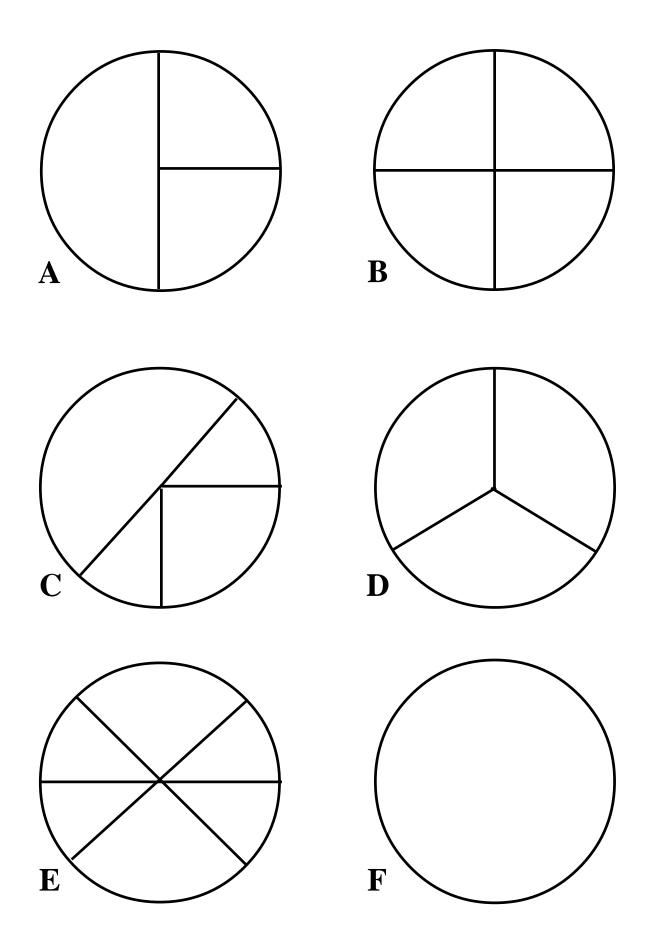


Name_____ Date____










Tricky Three



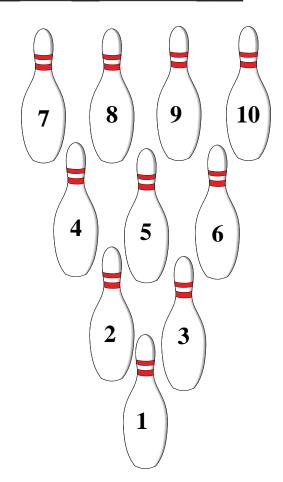
player # 1					
player # 2					
player # 1					
player # 2					
		<u> </u>			
player # 1					
player # 2					

Name Date / /

GRID					
ONE HUNDRED GRID					
HUNI					
ONE					

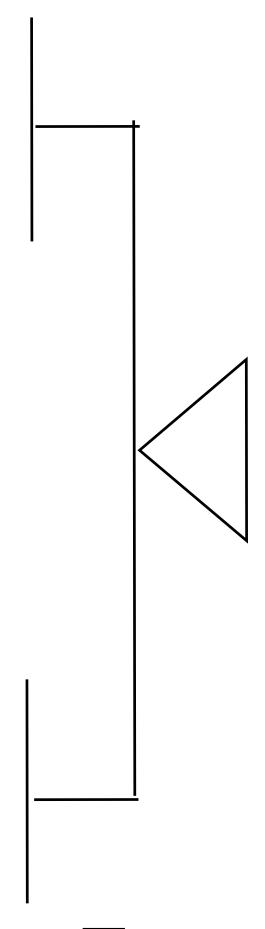
10	20	30	40	20	09	70	80	06	100
6	19	29	39	49	59	69	79	68	66
∞	18	28	38	48	28	89	78	88	86
7	17	27	37	47	57	L 9	77	87	97
9	16	26	98	46	99	99	92	98	96
N	15	25	35	45	55	9	75	85	95
4	14	24	34	44	54	64	74	84	94
8	13	23	33	43	53	63	73	83	93
7	12	22	32	42	52	62	72	82	92
1	11	21	31	41	51	61	71	81	16

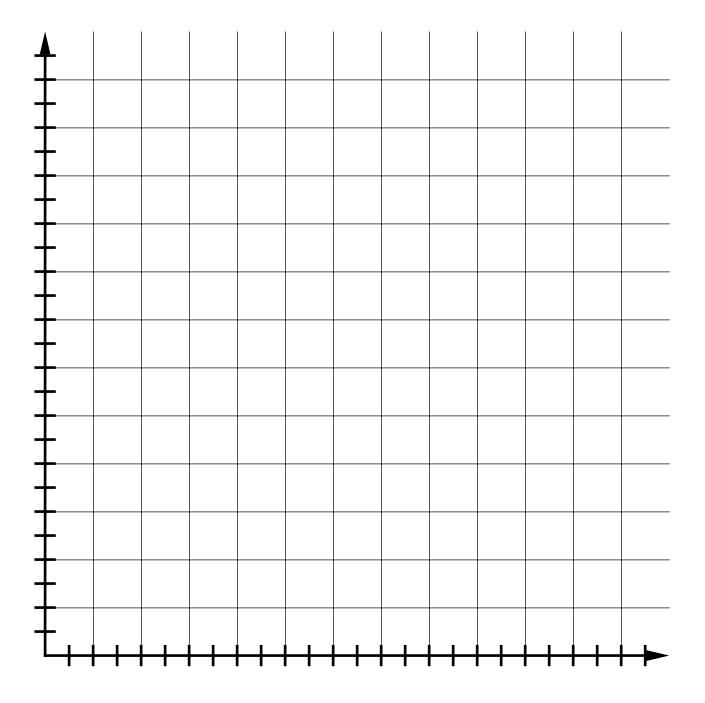
Bowl 'em Over!




My Score:


Round 1	Round 2	Round 3	Round 4	Round 5	TOTAL

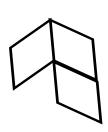


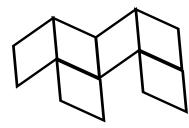












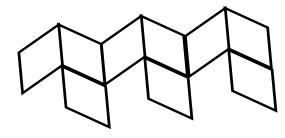


Figure #1

Figure #2

Figure #3

• How many rhombuses did you need to build each figure? Complete the chart.

Figure Number	Number of Rhombuses
1	
2	
3	
4	
5	

- 1) How many rhombuses would you need to make each figure?
- a. Figure 8____
- b. Figure 10 ____
- c. Figure 20 ____
- d. Figure 100____
- 2) Write a sentence to describe the pattern between the figure number and the number of rhombuses.
- 3) If a figure uses 36 rhombuses, what is its figure number?_____